

Datasheet standexelectronics.com

A47-HS1-5KP21

Hall or Magneto Resistive Switch Sensor

- > Sensitive S-pole hall switch
- > 55 gauss operate
- ➤ NPN w/5k pull up resistor
- > Aluminum 15/32-32 x 1" housing
- > Free end PVC 22 AWG wires (1 foot length)



CUSTOMER FOCUSED ENGINEERING + MODULAR DESIGN

Part Description: A47 - HS1 - 5KP21

Housing	Sensor Type & Function	Electrical Option	Connection Type
Aluminum 15/32-32 x 1" Long	<u>H</u> all <u>S</u> witch <u>1</u> Digital Output Sensitive S-Pole	NPN, <u>5k</u> Pull Up Resistor	P21 = Free End PVC 22AWG Wires

Modify, update, or enhance any sensor with our modular features and functionality.

HOUSING -Aluminum, stainless steel, plastic, threaded, flange mount, customer specific

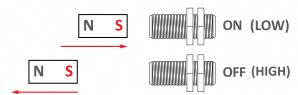
ELECTRICAL - Every sensor function available in various electrical options (NPN, PNP, TTL, etc.)

CONNECTION - Deutsch, Amphenol, many other brands, free end wires, pigtails, any length

Need a Custom Sensor Solution?... Send us your application specific requirements at <u>sensorso.com</u>

'1 Digital Output' Sensitive S-Pole Hall Switch Sensor

Digital Output Switches On and Off with a Magnet



Type - HS

DESCRIPTION

- Sensor triggers ON (LOW) when a South Pole magnet field is present and turns OFF (HIGH) when the South Pole magnetic field retracts.
- Sensor does not respond to North Pole magnetic fields. Contact Sensor Solutions for alternative sensors.
- No orientation required. Use lock nuts to set air gap within range of target magnets.
- Square wave output pulses can be used to detect speed, position, proximity, or count.
- Note: Operate and release gaps are dependent on the size, material, grade, and temperature of the target magnet.

FEATURES

- Internal Hysteresis
- Lower Gauss Operation than Standard HS Sensor
- Solid State (Nothing to wear out!)
- Temperature Stable



Rev CAA Page 1



Datasheet standexelectronics.com

A47-HS1-5KP21

Hall or Magneto Resistive Switch Sensor

In addition to the HS1, we offer a variety of South Pole and Either pole Hall Effect and Magnetoresistive sensors including multiple programmable sensors, North and South Pole output sensors, latching sensors, and sensors with speed/count and direction outputs.

Note: Check our website or contact us to discuss all of our magnetic speed, count, and position detection sensors.


Electrical Specifications	Conditions	Min	Max	Unit
Temperature Range*	Operating	-40	+150	Deg C
Supply Voltage, Vcc	Over temperature	+3	+24	Volts DC
Supply Current, Output Off	Into Vcc @ Vcc=12	+2	+7	mA
Chopper Frequency	Typical	333	800	kHz
Frequency Range	8x over sample	0	12	kHz
Saturation Voltage High 100% Tested at 20°C before shipping	Vcc = 12 V	11.5	12	Volts
Saturation Voltage Low 100% Tested at 20°C before shipping	Vcc = 12 V	0	0.4	Volts
Internal Pull Up Resistor	Vcc to Vout	4.9	5.1	k Ohms
Output Rise Time 10-90%	C < 100pF	-	2.0	μS
Output Fall Time 90-10%	C < 100pF	-	1.0	μS
ESD (Human Body Model)	Nondestructive	-	8000	Volts
EMI (Human Body Model)	20k to 1 G Hz	-	100	V/M
				Rev C

Absolute Max Limits T < 5 minutes	Min	Max	Unit
Supply Voltage, Vcc	-32	+32	Volts DC
Voltage Applied to Output	-32	+32	Volts
Current Into Output	-	60	mA
Current Out of Output	-	Vcc/5k	mA
Load Dump, 40 mS Rs = 100Ω	-	40	Volts

Environmental Specifications				
Corrosion Resistance	500 hours salt spray ASTM B-117			
Installation Torque	13 Foot-Pounds Maximum			
Enclosure	Nema 1,3,4,6,13 & IEC IP67			
Vibration	10 G's 2 to 2000 Hz Sinusodal			
Mechanical Shock	100 G's, 11 mS Half-Sine			

A47, Housing, Anodized	l Aluminum, 15/32-32, 1" Long
-440	2X NUT .563 HEX X .078 THK NICKEL PLATED STEEL 15/32-32 UNF-2A FLAT CONNECTION SIDE
SOLID FACE	<u> </u>
DIM = INCH, ID = .335	1" Rev A

Magnetic Characteristics	Min	Тур	Max
Operate Point Over Temp 100% Tested at 20°C before shipping	15 G	55 G	76 G
Release Point Over Temp	5 G	35 G	57 G
Hysteresis Over Temp	5 G	20 G	28 G



Red	Vcc	White Digital Vout
Black	Ground	

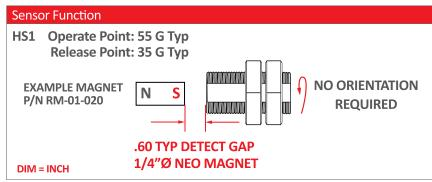
Rev CAA Page 2

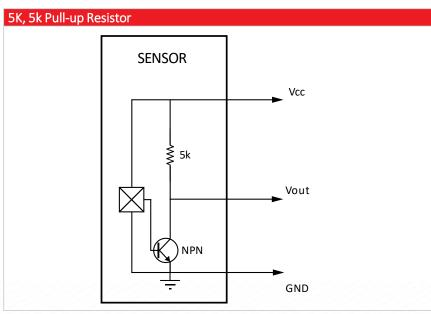


Datasheet standexelectronics.com

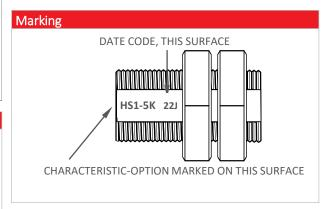
A47-HS1-5KP21

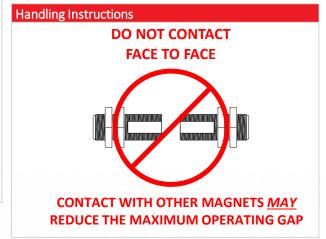
Hall or Magneto Resistive Switch Sensor





Date Code 'YYM'		YY = YEAR, M = MONTH			
Α	JAN	D APR	H J	IUL L	OCT
В	FEB	E MAY	J A	.UG N	M NOV
С	MAR	G JUN	K S	SEP N	N DEC





Please note: All technical specifications on this series datasheet refer to the standard product range. Modifications in the sense of technical progress are reserved. For general information only. For more specific information, please consult the product datasheet, available upon request.

This series datasheet could contain technical inaccuracies or typographical errors. Changes are periodically made to the information herein. These change will be incorporated in future revisions.

 $For deviating \ values, most \ current \ specifications \ and \ products \ please \ contact \ your \ nearest \ sales \ office.$

Rev CAA Page 3